BROUGHT TO YOU BY:



IN ASSOCIATION WITH:



# **RHS Malvern Spring Festival**

9-12 May 2024

# Exhibitor Manual & Information 2024


# Published 1 November 2024

All information correct at time of publication and subject to change



# **Table of Contents**

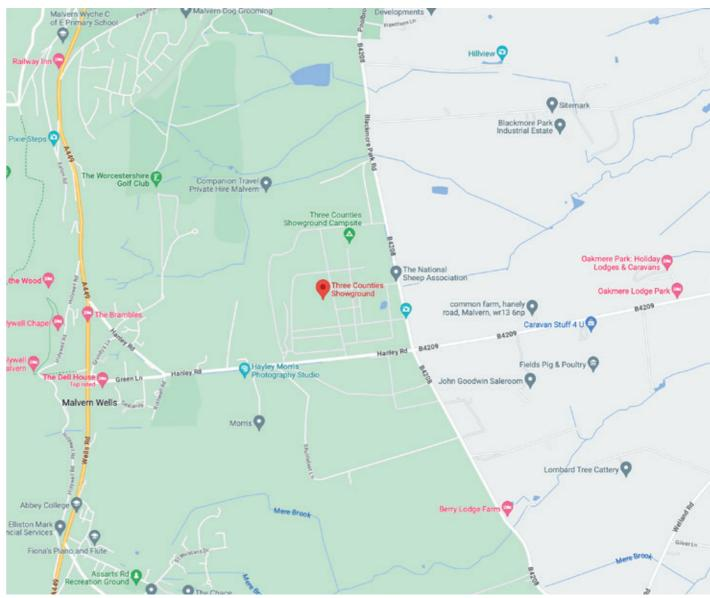
Site Arrival Information	3-5
Show Map	3
Show Visitor Admission Times	5
General Information for All Exhibitors	6-7
Show Week Timetable	8
Site Services for All Exhibitors	9-10
Key Show Team Contacts	11
General Regulations	13-18
Specific Regulations – Floral Marquee	20-23
Specific Regulations – Gardens	24-26
Specific Regulations – All Tradestands	
Specific Regulations – Food and Catering Tradestands	42-48
Promotions	49-50



# **Site Arrival Information**

# Show Site address

Three Counties Showground, Malvern, Worcestershire, WR13 6NW. Please also see **Deliveries and collections**.



# **Exhibitor Gates**

The main exhibitor entrances are via Yellow or Brown Gate.

What 3 Words: Yellow gate ///cute.under.mount Brown gate ///trying.struttung.slim

#### Show Gardens Build-up and Breakdown Schedule

Exhibitor	Build-up		Breakdown			
	Start build (earliest)	Assessment & Judging	Completion of exhibit	Final vehicle removal	Start dismantling	Finish clearing
Show Gardens	*8:00am Monday 15 April	Assessment Tuesday 7 May Judging Wednesday 8 May	8:00pm Tuesday 7 May	8:00pm Wednesday 8 May	6:20pm Sunday 12 May	8:00pm Friday 17 May

\*Horse Gate will be open for deliveries from 7:30am

# Show Site Open Hours for All Other Exhibitors (Construction, Re-stocking and Breakdown)

Time period	Date	Site open	Site close
Build-up	From 8:00 am Monday 6 May – Wednesday 8 May	Open 24 hours	Open 24 hours
Show Days	Thursday 9 May - Sunday 12 May (Vehicle access)	Pre-7:30am	From 6:30pm
Breakdown	From Sunday 12 May 6:30pm open all evening Monday 13 May – Friday 17 May	8:00am	5:30pm

### **Getting onto Site**

Prior to arriving on site, you will need to have:

- Your Build-up / Breakdown, Re-stocking Pass.
- For all involved in site/stand construction, steel toe capped boots/shoes.
- High Visibility Jacket.
- Completed and submitted all relevant H&S and Insurance forms.

# **Deliveries and Collections**

- Deliveries must be made during site opening hours, but not when the show is open to the public.
- Deliveries should be addressed as follows: contact name, exhibitor name, site number, exhibitor mobile phone number (the person on site), The Three Counties Showground, Malvern, Worcestershire WR13 6NW.
- Please inform couriers that Show Garden deliveries should be made via the Main Entrance off the B4208.
- For Show Gardens, once on the Showground drivers should follow the signs that lead to the designated delivery area on the far side of the Showground adjacent to West Gate. Deliveries must be signed for by the exhibitor. To make unloading as efficient as possible, delivery vehicles should be fitted with their own off loading equipment, this is especially important for large deliveries.
- Tradestand deliveries can be left at Yellow Gate who will notify you using the contact details provided on your application. It is your responsibility to collect from the gate.
- Please be mindful of access to neighbouring exhibits when storing materials.
- Small items (including letters and parcels) may be delivered to Reception during office hours and must be collected as soon as possible by the exhibitor. The Showground does not accept any responsibility for these items.

# Parking

- During Build-up and Breakdown please do not park so as to restrict access to another stand or roadway.
- Show Garden vehicles on site must be parked on the western boundary of the Showground, adjacent to the Site Office.
- If a static vehicle pass has been purchased / allocated, the vehicle is to be parked in the relevant compound.
- All other vehicles are to be parked in the Showground Brown or Yellow car parks during show opening times.

### **Show Visitor Admission Times**

Time period	Date	Entry	Exit
Show Days	Thursday 9 May	9:00am	6:00pm
	Friday 10 May	9:00am	6:00pm
	Saturday 11 May	9:00am	6:00pm
	Sunday 12 May	9:00am	6:00pm

# **General Information**



#### Accommodation

www.visitthemalverns.org

### **Camping and Caravan Park**

The Three Counties Camping and Caravan Site, with toilet/shower facilities, is located in the NE corner of the Showground. Pitches, and a limited number of electric hook-ups, can be purchased via the online booking form. Camping is only permitted in this designated area.

### **Catering for Exhibitors**

There are no food and drink outlets open on site until the day before the show opens.

The nearest shop is One Stop, 120A Poolbrook Road, Malvern WR14 3JF. Turn left out of the Showground main gate, One Stop is approximately 1 mile on the left.

# **First Aid**

Exhibitors working on site during Build-up and Breakdown must make suitable arrangements for first aid in case of an accident. All accidents and near misses must be reported to the Operations Manager in the first instance, they will then be recorded in the Showground Accident Book and/or Incident Book.

In case of emergency call 999 and request ambulance dispatch to: Three Counties Showground, Malvern WR13 6NW.

During Show Days first aid is supplied by Arley Medical located in Teme Hall adjacent to the main office car park. Exhibitors are asked to familiarise themselves with the location and opening times of this facility.

### **Ground Conditions and Levels**

Ground conditions and levels will vary. Exhibitors should take this into account when planning their exhibit. Please seek advice from the Show Team who can provide you with more information on basic topography data if required.

### Lost Property

During Build-up and Breakdown, lost property should be taken to Reception in the main office building. During the show, lost property is handled by the Tradestand Office on Avenue G.

### Sell Off

During the Sell-off period, exhibitors may sell plants and products from their exhibit. The rest of the exhibit should remain intact until the show closes. Sell-off will take place from 4:00pm to 6.00pm on Sunday 12 May.

Plants, flowers, fruit and vegetables within displays may not be sold or given away prior to Sell-off.

### Toilets

Toilets are situated at various locations around the Showground as per the site map. Accessible facilities will be available during Build, Show Days and Breakdown. Please check with the Show Team.

If exhibitors notice any issues regarding the toilets these should be reported to the Operations Office during Build-up and Breakdown and to the Tradestands Office during Show Days.

# **Show Week Timetables**

Tuesday 7th May	
Time	Activity
10:00am – 4:00pm	Assessment of Show Gardens
8.00pm	Gardens to be completed

Wednesday 8th May	
Time	Activity
From 8:00am	Judging of Show Gardens
	Exhibitors must leave the area when exhibits are being judged
From 10:30am	Moderation of Garden awards begins
2:00pm – 5:00pm	Floral Judging
3:00pm	Presentation of Show Gardens medal cards and awards
8.00pm	All vehicles to have left Show site

Thursday 9th May	
Time	Activity
9:00am	Car parks and Showground open to public
	Judging of Plant Shops
10:00am - 11:30am	Floral award Presentations
From 10:30am	Judging of Tradestands



# **Site Services**

# Advertising (Show Guide) RHS Media

Contact: Louise Bowering Tel: 01733 294679 Email: louisebowering@rhs.org.uk rhs.org.uk

# Advertising (Web)

#### TCAS

Contact: Lindsey Kennedy Email: marketing@threecounties.co.uk

### **Cashpoint Machines**

Two cashpoint machines are located at the south end of Severn Hall, their location is marked clearly on the Visitor Show Map. These operate on Show Days only and there is a charge for withdrawals.

# **Internet and Telephones**

A wireless internet access service is available free of charge across the Showground. Connectivity is not guaranteed and we suggest you consider a back-up option; we have Vodafone, O2 and EE masts on site. We have made two separate networks available for exhibitors, which are:

#### Venue Hire

often preferable if moving around Showground.

#### Venue Hire (no roam)

usually better if staying in one place.

The password for both is **3Counties2019**.

### **Emergency Telephone**

A telephone for emergency use only is available at the Main (Yellow) Gate.

# Electricity

# **General Lighting**

General lighting is provided within Showground marquees and buildings.

#### **Electricity for Build-up and Breakdown**

During Build-up and Breakdown, it is the Exhibitor's responsibility to pre-book their electricity requirements. Generators will only be permitted if **absolutely necessary** and after pre-agreement with the Head of Shows. Only diesel and battery powered generators are permitted, petrol powered generators are not allowed. Any generators used must have undergone a recent safety inspection and all power circuits must incorporate RCD protectors. Exhibitors must declare information on generators with their Health and Safety paperwork.

### **Electricity for Show Days**

All exhibitors should pre-book their required power supply through the online booking form. Power will be connected no earlier than the first day of Build-up. Show Gardens should book their power supply via the Exhibitor Requirements Form. Only the Showground appointed electrical contractors can make connections with the main supply and exhibitors must adhere to their guidelines. Fuse boxes must be accessible at all times and any exhibitors who wish to cover their fuse box must consult the electrical contractor prior to building their exhibit.

Please also see the **Electricity Section** in Health and Safety Guide for RHS Shows 2024.

# Flooring

Exhibitors requiring flooring for a Chinese Hat style marquee should order it online when booking their stand.

# Forklifts

Exhibitors should ensure that where possible, goods are delivered to site with off-loading devices (e.g. crane, HI-AB or mini forklift). Show Gardens can book forklift and telehandler slots with the Site Manager. Please book early as they are in high demand.

# Furniture

Sales Tables can be added to your order online at the time of making your booking.

# **Grass Cutting**

The Showground Team will mow the grass on site up to two weeks prior to the show as weather permits. Fine cutting thereafter on a stand will be the exhibitor's responsibility.

### **Shuttle Service**

During Show Days a shuttle bus runs between Great Malvern Station and Red Gate entrance from 9:00am to 6:00pm.

#### Soil and Turf Removal

Requests for turf removal should be made via the Exhibitor Requirement Form and after liaising with the Operations Manager. The Showground Team will remove all or part of the turf from the allocated space by prior arrangement. Where this is carried out by others, turf should be removed with as little soil as possible. Excavated soil must be incorporated within the construction of the exhibit or removed to a designated soil heap. No soil or turf can be removed from the site.

#### Water

#### **Drinking Water**

Not all water on site is drinking water. Please do not drink from a supply unless it is clearly labelled Drinking Water.

#### Water Supply to Exhibitors

Access to shared standpipes is available across the Showground for handheld watering containers, to allow watering of exhibits. These must not be used to fill water features, hot tubs etc. Water requirements need to be pre-booked via the online booking form or Exhibitor Requirement Form for Show Gardens.

Please note that water features, spas and ponds must not be drained onto the surrounding ground or roadways. Exhibitors who have water features, ponds, hot tubs etc. are responsible for any leaks that may occur and any repairs or damage necessary.

#### Show Gardens Ponds and Water Features

Show Gardens requiring ponds or water features to be filled can do so free of charge by contacting the Operations Manager in advance. They must be drained during Breakdown under supervision of the Operations Manager and not drained onto the surrounding ground or roadway. Show Garden Exhibitors who have water features or ponds are responsible for any leaks that may occur and any repairs or damage necessary.

Please also see Water and Legionellosis in Health and Safety Guide for RHS Shows 2024.

#### **Towing of Vehicles**

In the event of poor ground conditions, the Organiser may be in a position to offer assistance in moving vehicles and trailers off the Showground. The Organiser accepts no liability for any damage incurred during the course of towing or otherwise assisting moving exhibitors.

#### Waste Disposal

Exhibitors are responsible for disposing of as much of their waste as is practical and ensuring that their site and the surrounding area is left clear after Breakdown. Any waste that cannot be reused or recycled should be disposed of correctly, responsibly and safely, especially hazardous substances such as oil, diesel fuel, solvents and 'unfriendly' material such as polystyrene, wood chippings, packing and plastics. Exhibitors also need to ensure all metallic materials (nails, screws etc.) are removed from their site.

Exhibitors must remove their own hardware, timber, cement, bricks, concrete, sand and bulk organic horticultural waste (e.g. wood chippings, plants etc.) These materials must not be put in the Showground wheelie bins or skips and any Exhibitor found doing this will be charged accordingly. The Showground will dispose of some bulky waste by prior arrangement, please liaise with the Operations Manager for details.

Show Gardens must leave evacuated areas clear and unfilled for checking by the Showground. Exhibitors should contact the Operations Manager for an inspection of their site and site sign off before departing the Showground.

During Build-up, Show Days and Breakdown, dustcarts will collect light waste only from wheelie bins located around the site.

Please also see Recycling and Reuse in section of Environmental Responsibility.

#### **Ticketing Provider**

#### **The Ticket Factory**

Tel: 0800 358 0058 Email: groups@theticketfactory.com www.theticketfactory.com

# **Key Show Team Contacts**

#### **General enquiries**

Three Counties Showground Malvern, Worcestershire WR13 6NW UK Telephone: 0344 338 5400

#### **Shows Manager**





Jane Edwards jane.edwards@threecounties.co.uk

#### **Show Executive**



**Charlie Gwynne** charlie.gwynne@threecounties.co.uk

**Sponsorship Manager** 

#### **Tradestands**

Melinda Goodhew

melinda.goodhew@threecounties.co.uk



tradestands@threecounties.co.uk



#### **Operations Manager**



#### ben.russell@threecounties.co.uk

#### **Show Lead**




**Kate Dufton** kate.dufton@threecounties.co.uk





Jayne Unwin jayne.unwin@threecounties.co.uk





# **General Regulations**

# Allocated site

Exhibitors are required to work within the area of the site allocated to them. Exhibits, including any overhang, must not spread beyond the allocated site.

Selling and leafleting (if permitted) must also take place within the allocated site.

# Alteration of exhibit content

If exhibitors wish to alter the content of their exhibit from the description provided on the application form, they will need to write to the Show Team in advance with the proposed change(s) for approval.

# Animals

Animals are not permitted access to the Showground during Build-up and Breakdown with the exception of assistance dogs.

Animals are occasionally permitted in displays but only with the prior written approval of the Show Team.

Exhibitors can apply for a Dog Permit which is issued free of charge on the understanding that exhibitors clean up after their dogs and that they remain on the stand at all times when the show is open.

DOGS MUST BE KEPT ON A LEAD.

WALKING DOGS AROUND THE SHOWGROUND DURING OPEN HOURS IS NOT PERMITTED.

NO DOGS ARE ALLOWED ON FOOD CATERING STANDS.

# **Behaviour on-site**

Our Shows are an amazing place to inspire and involve everyone, from whatever background, into the practice and art of horticulture. Therefore we expect all employees, volunteers, exhibitors, contractors, competitors and anyone else associated with the Shows to conduct themselves in a responsible manner that is courteous, respectful and professional to all those around.

The RHS and TCAS adopt a zero tolerance towards aggressive behaviour. Any abusive or aggressive behaviour towards anyone at the Show will not be tolerated under any circumstance. Any offenders may be asked to leave the Show and may be suspended or excluded from any part of the Shows or wider Society work. If you see or are subject to any form of this behaviour then you should raise it as soon as reasonable to the Show Team. If you do not feel comfortable raising it to them, then email the confidential **helpline@rhs.org.uk** with the details and this will be looked into as a matter of urgency.

# **Bicycles**

The Showground reserves the right to ask cyclists to dismount from their bicycles at any point during Build-up, Breakdown and Show Week.

# Use of bicycles during Build-up and Breakdown

Bicycles are permitted on-site during Build-up and Breakdown. Cyclists must be vigilant when riding across the site. The speed limits on and around site must be adhered to at all times and cyclists must go with the traffic flow of the site, riding on the left side of trackway and paths. Cyclists are reminded to stay alert at all times and assume plant machinery and HGV's cannot see them.

# Use of bicycles during Show Week

Bicycles are not permitted on-site during Show Week. Bicycle racks are located at the South Gate and North Gate.

# Conduct and selling techniques

Exhibitors are required to:

- Conduct their business in a polite and courteous manner, which promotes a safe and welcoming environment.
- Act lawfully, ethically and in the best interest of other site users and show visitors.
- Maintain a smart, clean and professional appearance during show open hours.
- Respect the show site and its occupants.

Exhibitors are not permitted to:

- Conduct any market-style trading or touting.
- Smoke or consume food or drink on their exhibit in view of show visitors.
- Canvass for business outside of their allocated site.

- Distribute literature that is not relevant to the exhibit or to the exhibitor's normal business.
- Canvass for business or undertake any form of promotion outside of the show site without the written permission from the Showground and the relevant authorities. Please note that permission is not normally granted.

# **Construction drawings**

Full construction drawings must be supplied of all buildings, walls and load-bearing construction, including conservatories, glasshouses, prefabricated garden buildings and walkways. All construction drawings must be submitted when completing the Health and Safety form.

### Damage to site

Exhibitors are expected to be respectful of the infrastructure of the show site (including trees, shrubs, turf, railings, underground services and so on). Exhibitors who cause damage to the show site will be charged for reinstatement costs.

# **Employment of Children**

No child under 13 years of age may be employed at the show. Any exhibitor intending to employ a child between 13-16 years of age must apply to Worcestershire Council for the appropriate employee notification form.

# Equality Act 2010 RHS Policy

The RHS and TCAS have a positive attitude to disability and recognises its legal duty not to discriminate against disabled persons.

Part III of the Equality Act 2010 states that service providers have a duty to make 'reasonable adjustments' in relation to the physical features of their premises to overcome physical barriers to access.

#### **Exhibitor responsibilities**

Exhibitors at RHS Shows have the same legal obligation to make reasonable adjustments to ensure their services and exhibits are equally available to people with disabilities as well as to people without disabilities.

#### Sources of information

#### Equality Act 2010

gov.uk/guidance/equality-act-2010-guidance legislation.gov.uk/ukpga/2010/15/contents

#### **Equality and Human Rights Commission**

Telephone: 0808 800 0082 Email: <u>eass@mailgb.custhelp.com</u> <u>equalityhumanrights.com/en</u>

#### Royal National Institute of Blind People (RNIB)

Telephone: 0303 123 9999 Email: <u>helpline@rnib.org.uk</u> rnib.org.uk

#### **The British Standards Institution**

Code of practice BS 8300-1:2018 and BS 8300-2:2018. Design of buildings and their approaches to meet the needs of disabled people

Telephone: 020 8996 6330 Email: <u>cservices@bsigroup.com</u> <u>bsigroup.com/en-GB/</u>

### Excavation

Exhibitors who wish to excavate will need to complete a Breaking Ground Permit in advance from the Operations Manager or Show Team. Details of planned excavations must be made available to the Showground when the application is submitted. The maximum depth of any excavation is 1.5m.

#### **Underground infrastructure**

The is a substantial infrastructure under the Showground, consisting of drains, water mains, tanks, telephone lines and electric cables. All exhibitors must seek prior approval from the Showground if they plan to excavate or construct to avoid damage to underground infrastructure. Any damage to services will not only cause inconvenience but will incur costs that will be charged to the exhibitor.

### Food and drink

Please note the following:

- Food and drink may only be sold by official show catering contractors and exhibitors.
- During Show open hours, the provision of alcoholic drinks for consumption on-site is not permitted except by official Show catering contractors.
- Cooking or barbecuing food is not permitted.

All Food and Drink retailers should also refer to **Health and Safety Guide** for RHS Shows 2024.

# Fundraising

Exhibitors are not permitted to carry out charitable cash collections within the Showground. By prior arrangement with the Shows Team, discrete fundraising activities may be carried out within the Promotional / engagement area of Show Gardens.

### **Ground protection**

To prevent soil contamination or damage, exhibitors are required to take the following measures:

- Materials such as gravel, shingle, chippings, polystyrene, glass, crushed CDs, Postcrete and concrete or any other material likely to contaminate the soil or harm wildlife, must be placed on a thick strong membrane and not directly onto the ground.
- Pre-fabricated fibreglass may be used only with the prior permission of the Operations Manager. Only pre-constructed fibreglass items are permitted. The fabrication of and breaking up of fibreglass on-site is not permitted.
- Glass chippings, crushed CD's etc. and selected waste materials are not permitted.
- 8 x 4 foot RoadTrack panels are supplied to protect the ground during Build-up and it is requested that these are used wherever possible.

# Items which may not be sold or given away

Plants, flowers, fruit and vegetables within displays may not be sold or given away prior to Sell-off. Visitors may reserve and pay for display plants and products throughout the Show Open Days, at the exhibitor's discretion.

Please see **Sell-off** for further information.

If exhibitors wish to give away samples, branded ponchos or branded umbrellas, prior permission must be sought from the Showground.

Floral exhibitors: please also see the section **Floral Marquee**.

Plant Village exhibitors: Please also see the section **Plant Village**.

# Joint exhibits and sub-letting

### Joint exhibits

A joint exhibit is where two or more companies share the same site. Each company will have been required to complete individual application forms, making it clear that they are requesting to combine their exhibit. Joint exhibits are subject to approval from the Showground.

Within joint exhibits, one company will need to be appointed the principal participant. Any award made will be granted to the principal participant and any name boards used must show the principal participant's name first and state 'in conjunction with' (or similar) followed by the other company name(s).

### **Sub-letting**

Exhibitors are not permitted to sub-let or otherwise part with any of the space allocated to them. Subletting is an exhibitor allowing another company to trade from their allocated space.

Please also see Product placement.

### Maintenance of display

Exhibits should be maintained to a high standard at all times.

### Paths for public access on exhibits

Written permission must be sought in advance from the Showground for any public access to an exhibit. This should include a plan drawn to scale showing dimensions, change of heights, surface materials and flow of pedestrian traffic along with a site specific risk assessment.

Exhibitors proposing to lay out their sites with internal paths to which the public has access should note:

- One-way paths must be a minimum of 1.5m wide and two-way paths must be a minimum of 2m wide.
- The path surface must be solid, structurally sound, non-slip, durable and safe for all footwear types.
- Due to the required widths of pathways, public access is not permissible for Gardens of less than 80sqm.

# **Product placement**

Product placement items used for dressing should not be sold. Exhibitors who wish to make a reference to a contributing company may display a maximum of two signs not exceeding 200mm x 150mm each. Please note that Show Garden exhibitors are not permitted to display such signs.

Please also see **Joint exhibits and sub-letting** and **Signage**.

# **Restricted items**

The following items are not allowed to be

incorporated in exhibits:

- Balloons.
- Artificial Plants and Grass.
- Flags (including feather flags).
- Gas patio heaters (the RHS does not permit the sale of these).
- Gnomes or brightly-coloured creatures.
- Materials that exude an unpleasant odour (including spray paints, aerosols and fibres).
- Petrified timber or fossils.

- Any item which, in the opinion of the Showground, detracts from the plants or products displayed, or from the general appearance of the Show.
- Artificial plant material including artificial turf.

# Please also see the section **Environmental** responsibility.

The following items require special permission in advance from the Showground to incorporate them into exhibits:

- Audio-visual media.
- Banners.
- Bunting.
- Candles.
- Food and drink.
- Fruit or flowers that are artificially attached to a plant or spray.
- Live animals.
- Mirrors.
- Music and sound effects (if permitted, exhibitors are responsible for obtaining their own PPL or PRS licences).
- Samples.
- Timber from non-sustainable sources (please refer to the **RHS Timber** and **Sustainability** policies).
- Any item deemed by the RHS to have no direct or demonstrable relevance to horticulture or gardening.

# Sharp or pointed goods

Any sharp or pointed items that are sold must be protectively wrapped. Supporting canes on plants must be capped.

# Signage

Signage refers to signs, boards, notices and labels.

Please note the following:

- Signage is required to be in harmony with the exhibit, and in keeping with the ambience of the Show.
- Signage will be taken into account by judges and assessors.
- Crudely handwritten signs, day-glo signs, revolving signs or signs using artificial light are not permitted.
- Flags and banners are not permitted.
- All signage must be contained within the exhibit.
- Additional signage may not be added to an exhibit after assessing/judging has taken place (with the exception of notices in the Floral Marquee).
- The number and size of signs allowed is dependent on the size and type of exhibit. This allocation includes name boards along with sponsorship and product placement credit boards. Please also see **Product placement.**
- If the RHS deems any signage unsuitable the signage will need to be removed and replaced with suitable signage.

Floral Marquee exhibitors: please see the section **Floral Marquee** for further information on signage specific to your exhibit category.

Garden exhibitors: please see the section **Gardens** for further information on signage specific to your exhibit category.

Plant Village exhibitors: please see the section **Plant Village** for further information on signage specific to your exhibit category.

Tradestand exhibitors: please see the section **Tradestands** for further information on signage specific to your exhibit category.

# Recommended colour scheme for labels and notices

- Background: black, dark green or other dull or muted colours (bright colours are not permitted).
- Lettering: cream, white or silver to contrast with the background colour.

### Credit/debit card signs

Exhibitors are permitted to display one credit/debit card sign no larger than 150mm x 100mm.

### Name boards

Name boards must be visible on all exhibits. The Showground provides name boards for certain exhibitor categories. The maximum height for the top of the name board is 2.5m from ground level. Signs that are located above 2m in height must not be located on common boundaries.

### **Information signs**

Exhibitors are not permitted to display trophies, medals or advertisements of previous awards won. Notices other than those referred to in these regulations must not be displayed without prior permission from the Showground.

### **Royal Warrant**

Exhibitors who hold the Royal Warrant are permitted to use the Royal Arms, together with any wording specified by the Warrant, at the top of a sign.

# Smoking

It is against the law to smoke in any enclosed or substantially enclosed public place or workplace. This includes marquees and other temporary structures. Please also see **Conduct and selling techniques**.

# Staffing of exhibits

Exhibitors must ensure that their exhibits are open and adequately staffed throughout the open hours of the Show.

Please see **Show admission times** in the section **Show site access and timings** for further information.

Garden exhibitors: please also see **Staffing of Gardens** in the section **Gardens**.



#### Storage areas within exhibits

Exhibitors are allocated space on the understanding that it is used principally for the display of plants and products. Exhibitor items (materials, leaflets etc) must not be stored in view of visitors (i.e. between or behind stands). Exhibitors who require storage should incorporate this into the design of their exhibit. This storage should be discreet and in keeping with the exhibit, and exhibits must not be constructed to include private offices.

# Structures, buildings, walls and fences Walls, fences and boundaries

Side walls or fences should be a maximum of 1.2m in height, to a distance of 2.4m from the front of the allocated site. After this, they must not exceed 2m in height. If back walls or fences form a common boundary with another exhibit, they must not exceed 2m in height. If they do not form a common boundary then, within reason, there is no height limit. Where a side wall serves as a common boundary with another exhibit's back wall, the height of the side wall will take precedence.

#### **Buildings and structures**

Within reason, the height of buildings and structures

within exhibits that are in the open is not limited.

However, exhibitors should ensure that:

- If a building or structure is to be over 3m in height, that this is clearly shown on plans and submitted to the RHS and TCAS for approval at least three months prior to the Show.
- Buildings and structures exceeding 2m in height must be positioned at least 1m away from any common boundaries with other exhibits. As a general rule, the taller the building or structure, the further away it should be from common boundaries. Please note that this does not apply to conservatories or glasshouses.

pecific Regulations



# **Floral Marquee**

These regulations apply to all Floral Marquee, Rose and Plant Society exhibitors. All exhibitors must abide by the regulations in the section **General regulations for all exhibitors** and the document **Health and safety guide for RHS Shows 2024** as well as those described below. Exhibits should be staged to effectively display good quality, well-grown plant material, provide Show visitors with engaging content and encourage sales.

# Alteration of exhibits

After judging has taken place; nothing exhibited may be altered, added or removed until the close of the Show, except by permission of the Showground. This does not apply to cut flowers, which must be replaced as necessary during restocking times to ensure the exhibit remains of the highest quality throughout the Show.

# **Background sites**

Background sites will be built to a height of 2.44m and will be provided by the Showground unless the exhibitor is planning a special structure.

# Display

Display plants must strongly relate to plants offered for sale e.g. of the same genus or type. The aim of this is to create a unified exhibit and make it straightforward for customers to be inspired by a display, then to purchase the plants on show.

# Display plant labels

Plant labels should be printed and must be legible. Exhibitors using unsuitable labels will be required to change them. Bright or day-glo colours are not permitted. Plant name labels must be placed for information and not for advertising or third-party branding. Abbreviations are not permitted. Cultivar names should be distinguished by single quotes to follow the recommended international code for nomenclature that can be found here at the following web address: **iapt-taxon.org/nomen/main.php** 

### Labels on bonsai plants

The botanical name must be given on all labels. The common name may be added but will not be allowed as a substitute. Labels may bear the age, name, parentage and country of origin of the plant.

#### Labels on sales plants and catalogues

- Individual plants sold must be clearly labelled indicating both the genus and cultivar, exhibitor name and current contact details.
- Individual plants may be priced and/or included in a Show offer.
- Show offer signs showing a previous price crossed out are not permitted.
- The maximum size for sale price labels is 10.5cm x 7.4cm (A7).

# **Exhibitor catalogues**

Exhibitors are encouraged to have their make current catalogues and price lists available and/or display their website address.

### Leaflets

Exhibitors are welcome to produce a leaflet containing information relevant to their display or make the information available to visitors online via a link.

Please see the section **Promotion** for further information.

#### Design – Website link

If you choose not to produce a leaflet; a website link, or QR code, must be available for visitors to photograph.

The QR code should link back to your nursery page or page about your exhibit at the show and could include:

- A planting plan of your exhibit with details of key plants.
- The inspiration of your exhibit.
- Details of key contributors.

The position of the printed website link / QR code must be subtly incorporated into the perimeter of your exhibit between the edge of your exhibit, and your rope line. It must not be inside your exhibit. The link may also be:

- Printed on clothing for your staff to wear.
- Printed on a lollipop sign for your staff to share with visitors.
- Printed on a wooden stake (in keeping with your - exhibit) and located within the perimeter of the exhibit.
- Included on your name board.

It must be a maximum of 210mm x 297mm (A4 in size).

Handouts containing your website link / QR code, may also be made available for visitors who do not have a smart phone, but can access the internet on a home PC.

Exhibitors must only display the website link / QR code and must not display additional signage or logos etc.

In addition to a QR code that links to the website landing page or show page, exhibitors are also able to add a QR code to:

- Labels on display plants.
- Labels on sales plants.

These labels must link back to the relevant plant on the exhibitor's website and should give visitors an opportunity to check cultural information or / and purchase the plant via the exhibitors website.

The labels must continue to be within the regulations see Display plant lables and labels on sales plants and catalogues.

# Props

Props may be used to enhance plant material in the display, but the plant material must remain dominant.

Artificial plant material including artificial turf is not permitted. Props should be in keeping with the display.

Please also see **Restricted items** in the section **General regulations for all exhibitors**.

# Sale of plant material

- Any plant material for sale must form part of the exhibitor's regular trade.
- Plant material may be sold provided it was entered on the application form.
- Alterations to applications must be discussed with the Showground at least two weeks prior to arriving on-site.
- The majority of, if not all, plants offered for sale, must strongly relate to the display. As a guide, please take 'the majority' to mean 75% of sale space. Where exhibitors do not adhere to this guide they will be required to remove the excess unrelated plants from sale.
- Within the 25% exhibitors should respect the specialisms of other nurseries and as far as possible not bring plants which directly compete with them.
- Potentially hazardous plants must be clearly labelled.
- The RHS reserves the right to remove plants which do not form part of the exhibitor's regular trade or agreed 25%.
- Plants which require special conditions e.g. acidic lime loving, marsh/bog area or alpine house must have cultural instructions supplied with them when sold.
- Individual plants sold must be clearly labelled, indicating the genus, cultivar and exhibitor name and current contact details.
- All plants sold must be healthy, of good quality and in a condition conducive to successful transplanting and establishment. Plants must have well-developed root systems that substantially fill the container.
- Weeds should not be present, and plants must not be pot-bound.
- The size of container must be in proportion to the size of the plant, with a minimum size of 65mm diameter (round) or 65mm width (square). Any exceptions must be with prior permission of the.
- RHS Annual bedding plants grown from seed may be sold in trays or units but not be removed and sold loose as individual plants.

- Blister packs or plugs may only be sold with advance **Sales area** permission from the RHS.
- Tall plants must be supported and supporting canes on plants must be capped.
- Cut flowers or other cut material may only be offered for sale from exhibits of cut flowers. All sales must be from an appropriate, attractive container located on the sales tables.
- Annual plants must be clearly labelled, and customers advised before purchase.
- No plants may be sold from displays before Sell-off.

#### Sale of seeds and bulbs

- Exhibitors may sell the seed of plants which they are exhibiting and/or seeds from plants which form part of their normal range.
- Seed packets must bear plant name, cultivation advice, name and up-to-date contact details of the exhibitor and the 'sow by' date.
- Vegetable seeds packets should show the above information and the 'sell-by' date.
- All seeds must comply with Plant Breeders Rights under the Plant Varieties Act 1997.
- Bulbs sold must include the bulb name, cultivation advice and name and contact details of the exhibitor either on or within the bag.
- National Plant Societies (including those with promotional stands) may only sell seed relating to their specialism which is rare or rarely available in the trade.

Exhibitors are not allowed to sell or store plant material for sale in public view on any surface other than their allocated sales area, or to use additional tables or structures other than those allocated to them. If another option is desired this must be detailed on the application form and approved by the Show Team.

Packing tables will be provided for island sites. They may not be used for the sale of plant material including seeds and bulbs. Exhibitors must cover the selling table top(s) or floor space.

Where tall plants are sold, sales tables may be folded flat on the floor. If you have opted for an open ground sales area, tall plants may be placed on a suitable surface or neatly on the ground within your designated area. Sales areas must be tidy, well presented and regularly maintained.

# Seating

Exhibitors may bring a maximum of two smart stools or chairs for their use, which must be contained within the allocated area.

### Signage

Signage must not be added to the display after judging.

#### Name boards

All exhibitors must provide their own name board. Maximum size A3 (29.7cm x 42cm).

Size of exhibit	Number of boards	
Island sites		
Up to 44m <sup>2</sup>	4	
Between 45m <sup>2</sup> and 120m <sup>2</sup>	6	
Over 120m <sup>2</sup>	8	
Background sites		
For every 6m run	2 (one at front and one at back of display)	

#### **Exhibitors' own information signs**

Exhibitors who wish to include information signs on their display (e.g. educational information) must submit the text for approval in advance to the RHS. Text must be legible and easily read from a distance. Signs should not take dominance over the plants in the display.

#### Signs advertising seed lists, books, catalogues and/or collections of plants

A maximum of two information signs can be displayed on the sales area. Prices quoted on the information sign must be the same as those quoted in the catalogue. Maximum size A5 (21cm x 14.8cm).

#### Show offers

Show offer signs showing a previous price crossed out are not permitted. Shows offer signs should be no larger than A4.

#### **RHS Award of Garden Merit (AGM) logos**

Exhibitors are encouraged to use AGM logos on relevant plants at the Show. Exhibitors may include the logo on their printed material.

The logo can be downloaded from: **rhs.org.uk**/ plants/trials-awards/award-of-garden-merit/agmlogos

For more information about the AGM and to ensure that the logo is only used against plants which have received the AGM check: rhs.org.uk/plants/trialsawards/award-of-garden-merit

# Staging, tiering and edging

Exhibitors requiring Showground staging, tiering and/ or edging must complete the Showground staging and tiering section in the online application form. Any alterations to staging requests made within 14 days of the Show Team opening will incur a charge relative to the cost of labour and materials. The maximum height of staging and tiering on an island site may not exceed 2.44m (8ft) without prior permission of the Showground. No nails, screws or staples may be driven into the Showground staging, tiering or hessian. Exhibitors who damage Showground staging and/ or materials will be invoiced for the full cost of repair or replacement. Exhibitors who provide their own staging must submit plans for the Showground's approval in advance.

# Storage

Storage areas are located along the East and West of the marquee. These storage areas will be shared, so exhibitors are asked to be considerate towards each other. Plants, trolleys, trays etc should be clearly marked with the exhibitor's name. Any found outside the designated areas will be removed. Selling may not take place from storage areas.

# Water in the marquees

Standpipes or dip tanks are provided for watering. Exhibits involving fountains and pools for ornamental purposes must have their plans approved by the Showground in advance.

Please also see Water in the section General information and services and Water and legionellosis in the document Health and safety guide for RHS Shows 2024.

# Gardens

All exhibitors must abide by the regulations in the section **General regulations for all exhibitors** and the document **Health and safety guide for RHS Shows 2024** as well as those described below.

# **Barriers around Gardens**

Exhibitors are advised to erect a barrier around their Garden, this should be in keeping with the style of the Garden. The barrier should be placed no more than 0.5m outside the edge of the Garden and must be 0.75m to 1.25m high. This is the responsibility of the exhibitor and not the RHS. The Garden must be staffed from within the barrier or just outside.

# Cancellations

Cancellations cause substantial administration difficulties and can result in adverse publicity for the exhibitor and so cancellations should be avoided whenever possible. See **Cancellation of space** in the document **Terms and conditions**.

# **Changes to exhibits**

Exhibitors are allocated space on the basis of the design approved by the RHS. No significant changes may be made without prior written agreement from the RHS. The RHS reserves the right to refuse to allow any exhibit or part of exhibit to be shown which it considers unsuitable. See also **Alteration of exhibit content** in the section **General regulations for all exhibitors**.

# Entertaining

Garden exhibitors should refrain from entertaining their clients and guests on their Gardens during Show open hours. See also **Ticket and hospitality information**.

# Heights of Buildings, Structures and Trees

The maximum height of any structure or tree in all Gardens is 6m and should be clearly marked on application plans. Buildings and structures exceeding 2m in height must be positioned at least 1m away from perimeter walls or fences that form a common boundary with a neighbouring exhibit. As a general guideline, the higher the building or structure, the further away it should be from a common boundary. Trees should be an appropriate height for the Garden scheme: trees taller than 6m must be clearly marked on plans at application.

# Leaflets

Exhibitors must produce a leaflet containing information relevant to the Garden to distribute to Show visitors or make the information available to Visitors online via a link and provide access to this link. For sustainability reasons we encourage the digital option over printed leaflets.

### Design – Website link

If you choose not to produce a leaflet; a website link, or QR code, must be available for visitors to photograph.

The QR code must link back to a page which is about the garden and is based on the leaflet regulations – see leaflets regulations

The position of the printed website link / QR code must be subtly incorporated into the perimeter of your garden. Between the edge of your garden, and your rope line. It must not be inside the garden.

The link may also be:

- Attached to the uprights of your rope line.
- Printed on clothing for your staff to wear.
- Printed on a lollipop sign for your staff to share with visitors.
- Printed on a wooden stake (in keeping with your garden) and located within the garden perimeter.

It must be a maximum of 210mm x 297mm (A4 in size).

Handouts containing your website link / QR code, may also be made available for visitors who do not have a smart phone, but can access the internet on a home PC.

Exhibitors must only display the website link / QR code and must not display additional signage or logos etc.

Exhibitors must confirm in writing whether they will be using website links / QR codes and, if so, how this will be undertaken. The RHS will need to sign off the webpage/pdf and the use of this by 20 June (please send to your RHS show team manager). Please see the section **Promotion** for further information.

# Paths for public access on exhibits

Written permission must be sought in advance from the RHS for public access to a Garden. This is not permissible for Gardens of less than 80sqm.

Exhibitors proposing to lay out their sites with internal paths to which the public has access must let the RHS have, in advance, a plan of the Garden drawn to scale in order to obtain clearance for the path.

Paths must have a minimum width of 1.5m for a one way path and 2m for a two way path.

# **Media Form**

Allocated Gardens are required to complete the RHS Media form. This must be filled in as fully as possible and should include a final illustration of the Garden.The final illustration will be used on the RHS website and in the Show Guide so it is essential that this illustration is of a high standard. It may also be picked up by journalists for use in media content. You will be given a link to the RHS Media form on allocation of site.

# Signage

The RHS creates signs for Gardens in the following format:

• Top area: includes the Show name, site number and space for the medal card awarded.

#### • Middle area: includes

the Garden name/ FreeForm name (this normally includes the sponsor's name e.g.



1600mm

RHS Garden of Inspiration), the designer's name and a 100 word description of the Show Garden (this is created from information submitted in the RHS Garden media form).

• Lower area: this area is designed by the Garden exhibitor. It normally includes details of the sponsor, designer and contractor along with their logos. A design and images for this area can be uploaded to the signage contractor by completing the Garden Signage form.

### **Staffing of Gardens**

Gardens must be staffed at all times during Show Open Days. Gardens should be staffed by members of the design/construction team as well as the sponsor company, who should be able to inform visitors about the plant and design elements within the Garden. The following staffing level is a minimum at busy times:

- Six staff on a 100 sq m plus garden.
- Four staff on a 55-99 sq m garden.
- Two or three staff for any smaller Garden.

Exhibitors that do not have a constant staff presence to answer visitor questions at their Garden will be asked to remedy the situation immediately.

### Soil and turf removal

The Showground will remove all or part of the turf from the allocated space by prior arrangement. Requests for turf removal should be made via the Exhibitor's Requirements Form. Where not removed by the Showground team, the existing turf on sites should be removed with as little soil as possible. Excavated soil must be incorporated within the construction of the exhibit where possible, or removed to a designated soil heap. Soil must not be removed from site. Please liaise with the Operations Manager.

#### **Storage areas**

There is no storage space available on site during show week. Catalogues, leaflets and any other promotional material must not be stored in view of visitors and will be required to be removed immediately. It is recommended that gardens build discreet storage into their promotional area for such materials. Exhibits may not be constructed to contain private offices. Storage areas may need to be accessed by the RHS and their contractors.

#### Water

Individual standpipes are available to purchase for all Gardens. These are supplied to enable watering of exhibits and exhibitors must not use standpipes to fill large water features. Please order dedicated water supplies from our official plumbing contractor via the Exhibitor Requirements Form.

#### Tickets

Each Exhibitor receives 7 admission tickets and parking hangers free of charge for each day of the show. In addition to a Garden's complimentary ticket allocation, exhibitors have an opportunity to purchase a limited number of show tickets for clients and guests at a discounted rate via the Exhibitor Requirements Form. It is advised you purchase tickets required as early as possible to avoid disappointment. Tickets must be ordered by the deadline provided. Tickets requested after the deadline cannot be guaranteed, and those we can accommodate will be charged at full public rate. The use of tickets as prizes in commercial promotions, hospitality or travel packages, lotteries or competitions without the prior written consent of the Showground is not permitted. It is against the terms and conditions of sale to resell tickets. Doing so will render them null and void and may affect your entitlement to buy or receive tickets to future Shows. Access Passes should not be used to access the show by your clients and guests.

#### Welfare

The Site Office is located next to the Ladies toilet by West Gate. The office has facilities for making hot drinks and phone charging.

The nearest garage is: Daniels Vehicle Services, 220-224 Wells Rd, Malvern WR14 4HD. Turn right out of the Showground and right again at the lights. Bear right when the road forks and right again onto the A449. Daniels is approximately 1 mile from the Showground on the right

# **Plant Village**

All exhibitors must abide by the regulations in the section **General regulations for all exhibitors** and the document as well as those described below.

#### **Display area**

- There should be no visitor access into or through the display.
- The display area must contain a quality horticultural display and must be maintained to a high standard throughout the Show.
- Display material must be of mature size to allow visitors to understand the eventual look of the plants offered for sale. Several juvenile plants pushed into a larger pot does not constitute an acceptable display.
- Display plants must strongly relate to plants offered for sale e.g. of the same genus or type. The aim of this is to create a unified exhibit and make it straightforward for customers to be inspired by a display, then to purchase plants on show. See **Sale of plant material**.
- The sale of plant material from the display area is only permitted on the last day, once Sell-off commences at **4pm**.
- Exhibitors must not commence breaking down exhibits before the Sell-off ends.

### Sales area (tent and open ground site)

- An attractive and tidy sales display must be created and maintained throughout the Show.
- All sales activity must be confined to the allocated sales area and must not extend into the storage or display area or spill over marked boundaries.
- The RHS reserves the right to remove the night screen or cover from any exhibit which should be open during the show open hours and for assessment purposes. The RHS shall not be in any way responsible for any damage or loss arising from such actions.
- An attractive sign or logo may be displayed at the back of your Chinese hat.

# Sale of plant material

- Any plant material for sale must form part of the exhibitor's regular trade.
- Plant material may be sold provided it was entered on the application form.
- Alterations to applications must be discussed with the Showground at least two weeks prior to arriving on-site.
- The majority of, if not all, plants offered for sale, must strongly relate to the display. As a guide, please take 'the majority' to mean 75% of sale space. Where exhibitors do not adhere to this guide they will be required to remove the excess unrelated plants from sale.
- Within the 25% exhibitors should respect the specialisms of other nurseries and as far as possible not bring plants which directly compete with them.
- Potentially hazardous plants must be clearly labelled.
- The RHS reserves the right to remove plants which do not form part of the exhibitor's regular trade or agreed 25%.
- Plants which require special conditions e.g. acidic lime loving, marsh/bog area or alpine house must have cultural instructions supplied with them when sold.
- Individual plants sold must be clearly labelled, indicating the genus, cultivar and exhibitor name, and current contact details.
- All plants sold must be healthy, of good quality and in a condition conducive to successful transplanting and establishment. Plants must have well developed root systems that substantially fill the container.
  Weeds should not be present, and plants must not be pot-bound.
- The size of container must be in proportion to the size of the plant, with a minimum size of 65mm diameter (round) or 65mm width (square). Any exceptions must be with prior permission of the RHS. Annual bedding plants grown from seed may be sold in trays or units but not be removed and sold loose as individual plants.
- Blister packs or plugs may only be sold with advance permission from the RHS.

- Tall plants must be supported.
- Cut flowers or other cut material may only be offered for sale from exhibits of cut flowers. All sales must be from an appropriate, attractive container located on the sales tables.
- Annual plants must be clearly labelled, and customers advised before purchase.
- No plants may be sold from displays before Sell-off.

#### Sale of seeds and bulbs

- Exhibitors may sell the seed of plants which they are exhibiting and/or seeds from plants which form part of their normal range.
- Seed packets must bear plant name, cultivation advice, name and up-to-date contact details of the exhibitor and the 'sow by' date.
- Vegetable seeds packets should show the above information and the 'sell-by' date.
- All seeds must comply with Plant Breeders Rights under the Plant Varieties Act 1997.
- Bulbs sold must include the bulb name, cultivation advice and name and contact details of the exhibitor either on or within the bag.

### Signage

The Showground will provide a name banner for the tented area. Exhibitors are responsible for providing a name board for their display which must not exceed A3 (29.7 x 42cm) in size and must be in harmony with the exhibit. This will be taken into account during assessment.

The display of cultural information is encouraged but general posters and promotional signs are not permitted.

See also **Signage** in the section **General regulations** for all exhibitors.

# Signs advertising seed lists, books, catalogues and/or collections of plants

A maximum of two information signs can be displayed on the sales area. Prices quoted on the information sign must be the same as those quoted in the catalogue. Size of the information sign must be a maximum of 21cm x 14.8cm (A5).

#### RHS Award of Garden Merit (AGM) logos

Exhibitors are encouraged to use AGM logos on relevant plants at the Show. Exhibitors may include the logo on their printed material. The logo can be downloaded from: <u>rhs.org.uk/plants/trials-awards/</u> <u>award-of-garden-merit/agm-logos</u>

For more information about the AGM and to ensure that the logo is only used against plants which have received the AGM check: **rhs.org.uk/plants/trialsawards/award-of-garden-merit** 

### **Display plant labels**

Plant labels should be printed and must be legible. Exhibitors using unsuitable labels will be required to change them. Bright or day-glo colours are not permitted. Plant name labels must be placed for information and not for advertising or third-party branding. Abbreviations are not permitted. Cultivar names should be distinguished by single quotes to follow the recommended international code for nomenclature that can be found here at the following web address: **iapt-taxon.org/nomen/main.php** 

#### Labels on bonsai plants

The botanical name must be given on all labels. The common name may be added but will not be allowed as a substitute. Labels may bear the age, name, parentage and country of origin of the plant.

#### Labels on sales plants and catalogues

- Individual plants sold must be clearly labelled indicating both the genus, cultivar, exhibitor name and current contact details.
- Individual plants may be priced and/or included in a Show offer.
- Show offer signs showing a previous price crossed out are not permitted.
- The maximum size for sale price labels is 10.5cm x 7.4cm (A7).

### Storage of plants


Exhibitors will be notified of storage areas within the Show site. These storage areas will be shared with other exhibitors and exhibitors are asked to be considerate towards their fellow exhibitors.

- Plants, trolleys, trays etc should be clearly marked with the exhibitor's name. Any found outside the designated areas will be removed.
- To avoid visitors mistaking storage areas for sales areas, exhibitors must not place name boards or information signs in public view on their stored plants.
- Selling may not take place from storage areas.
- The storage area must remain fully screened from the public during the Show open period.

#### Houseplants

Houseplant exhibitors must abide by all of the Plant Village Regulations.







# **Tradestands**

# **Important Dates**

#### **Closing Dates for Applications**

Tradestand applications	12 J
Catalogue entries	2 Fe

#### Relevant Dates for Show:

Tradestand tickets and stand numbers issued	Apri
Earliest access to set up your stand	9:00
Latest date for clear-down	5:00

# **Classifications & Tradestand Rates**

#### **Members Avenue**

Products	For exclusive traders, displaying lifestyle products, to the public Additional charge for corner si
Surface	Open ground, island site
Frontage	6 metres and upwards in multip
Depth	6 metres and upwards in multip
Premium areas	Extra charge for corner sites.
Surface	Chinese hat marquee open on suspended floor (additional co
Frontage	3/5 metres
Depth	3/5 metres
Surface	3 x 3 clearspan marquee

#### Malvern Parade

Products	An exclusive area for bespoke availability, by selection only.
Surface	Open grass
Frontage	6 metres and upwards in multi
Depth	6 metres and upwards in multi
Premium Areas	Extra charge for corner sites
Surface	Floored and carpeted marquee
Frontage	3 metres and upwards in multi
Depth	3 metres

January 2024 ebruary 2024

ril 2024 0am, 6 May 2024 0pm, 14 May 2024

ng or making direct sales of garden, outdoor and ic at the show. Limited availability by selection only. sites.

iples of 3 metre

iples of 3 metre

all sides with fascia, on grass or with carpeted ost)

products not related to horticulture. Limited

iples of 3 metre

iples of 3 metre

e with covered walkway & fascia.

iples of 3 metre

#### **Spring Boulevard**

Products	For general traders, typically with larger stands, displaying or making direct sales of garden and outdoor products to the public at the show
Surface	Open grass
Frontage	6 metres and upwards in multiples of 3 metre
Depth	6 metres and upwards in multiples of 3 metre
Premium Areas	Extra charge for corner sites.

#### **Open Space**

Products	For general traders, displaying or making direct sales of garden and outdoor related products and services at the show	
Surface	Open grass	
Frontage	6 metres and upwards in multiples of 3 metre	
Depth	6 metres and upwards in multiples of 3 metre	
Premium Areas	Extra charge for corner sites.	

#### **Shopping Hall (Indoor)**

Product	For premium art, craft, jewellery and gifts.
Surface	Carpeted hardstanding space in The Shopping Hall. Includes shell scheme and fascia. Shell walls are 2m full height, 1m half height
Frontage	3 metres and upwards in multiples of 3 metre
Depth	3 metres
Premium Areas	Extra charge for corner sites

#### Food & Drink Hall

Products	Local produce will take priority regarding allocation of space.	
Restrictions	Exhibitors wishing to sell hot or cold produce for consumption on site must book catering space.	
Samples	Companies who wish to sell samples to promote their product may do so but at cost price only.	
Location	Open space within Avon Hall.	
Frontage	3 metres and upwards in multiples of 1.5 metre	
Depth	3 metres	
On site consumption	Those stands that wish to sell food/refreshments for public consumption directly on site must book catering space and provide a detailed product description.	
Premium Areas	Extra charge for catering and corner sites	
Contact Details	Your details will be passed on to Worcestershire Regulatory Services, who may contact you regarding your registered authority.	

#### **Plant Sales**

Plants can only be sold from the Floral Arena or Plant Pavilion areas. Exhibitors wishing to sell plants should contact us for a separate application form.

# Definitions

The organiser is the Three Counties Agricultural Society and Royal Horticultural Society & their employees.

The exhibitor is the organisation or person and their employees and contractors taking trade stand space from the organiser.

The show is an event held or promoted by the organiser at which the exhibitor takes tradestand space.

The Showground is the area in which the organiser holds the show and includes car parks, access areas, entrances and exits.

For the avoidance of doubt, the organiser does not grant exclusivity to any company, organization or product for the marketing or selling of goods at the show.

Exhibitors who do not comply with the regulations may be liable for fines, expelled from the Showground without refund of any amounts paid, and refused entry at future events.

# **Booking Your Tradestand**

#### **Tradestand Applications**

- Exhibitors apply online through Showing Scene. A link can be found on our website.
- Please check your forms carefully before signing and returning to ensure all information regarding your stand size, etc. has been entered correctly and you have accepted our Terms & Conditions.
- Please note that tradestands are re-numbered every year and as such your tradestand number will change from the previous year.
- Tradestand space is as specified in the classification section.
- A deposit of 50% is due with your application. The balance is due upon site allocation (approximately one month after the closing date).
- Your application must allow sufficient space to accommodate any tow bar, marquee, gazebo, etc. INCLUDING guy ropes and foot plates. Encroachment onto any adjoining stand is not permitted.

- You are only allowed to sell/promote the goods listed on your application form.
- Caravans and other vehicles ARE NOT ALLOWED to park on any tradestand site. These must either be parked in an official caravan park or in the appropriate vehicle park.
- Public Liability Insurance details must be included with your application.

### **Health & Safety Documentation**

All applications must be accompanied by your health and safety documentation; risk assessment, fire risk assessment, food safety management plan (where relevant) and public liability insurance certificate.

Applications without complete or satisfactory documentation will not be accepted. The decision of the organiser as to whether a risk assessment is complete or satisfactory is final.

Those attending site to install or remove any stand must be informed of the site rules and regulations, along with the details contained within your own risk assessments and method statements.

### **Allocation of Sites**

The allocation and positioning of tradestand space is at the discretion of the organiser.

- Exhibitors may indicate a preferred position and whilst every endeavour will be make to meet exhibitor requirements, no guarantees will be given.
- Corner sites are at a premium on the Showground. Exhibitors must open both frontages as part of the stand; failure to do so may result in space not being allocated at future events.
- Site boundaries will be marked and in no circumstances will exhibitors be allowed to occupy a larger space than that allocated to them. All activity must be contained within the limits of your own stand unless the organiser gives written permission.
- If an exhibitor uses any part of the Showground outside their site boundary, they will be liable to pay a £100 fine plus VAT and must also pay for the additional space used.

- No exhibitor shall sub-let any portion of space allocated or move to any site other than that allocated. Those found sub-letting space may not be offered space at future events. Those found occupying a sub-let space without the knowledge of the organiser may be removed from the Showground.
- Product exclusivity will NOT be offered to any exhibitor, nor will the organiser be held liable for the existence of any form of competition for any reason.
- Additional space may have be left between and in front of stands to allow more space for easier access. This space must not be filled or obstructed in any manner by standholders and any standholder who sets up a 'pop up' stand in these areas will be removed.

#### BALANCE OF PAYMENT IS DUE WITHIN 14 DAYS OF ACCEPTING SITE ALLOCATION. SITES ARE NOT CONFIRMED UNTIL COMPLETED ACCEPTANCE FORMS AND FULL PAYMENT IS RECEIVED.

#### Catalogue Entry and Index by Type

Catalogue entries for each exhibitor are provided free of charge in the official show programme and on our website. Exhibitors are asked to complete the details (not to exceed 5 words) on the application form. Please tick up to a maximum of 5 categories in the index by type section.

- The closing date for catalogue and index by type entries is shown on the application form.
- Late, incomplete or illegible entries will be excluded from the catalogue.
- The organiser reserves the right to edit entries received.

#### **Cancellation Policy**

If you need to cancel your stand please notify the organiser in writing. The organiser reserves the right to re-let any cancelled space. Refunds will apply strictly as follows:-

- Before 31 January 2024, full refund of money paid.
- 1 February to 3 April 2024, 50% refund of money paid.
- From 4 April 2024, no refund will be given.

#### **Refusal of Applications**

The organiser reserves the right to reject any application for tradestand space. The organiser also reserves the right to cancel an exhibitor's tradestand booking at any time, without any reason being given. In the event of refusal or cancellation the organiser will not enter into correspondence on the subject but will refund fees paid in accordance with the cancellation policy.

### **Services Available**

#### (notes in addition to those within Site services)

The organiser will not be liable, under any circumstances, for any costs or damages arising in the unlikely event of disruption or loss of any or all of the electrical supply, water supply, telephone connections or other communication systems.

Your application must include details of the services required. Failure to submit details by the due date may lead to increased charges or refusal of the service.

#### Electricity

- The use of generators is not permitted. Any exhibitor found to be using a generator will be prohibited from continuing to do so and asked to book an electrical supply.
- An exhibitor found using another stand's electrical supply will incur a fine of £200 and may be asked to leave the Showground.
- Please ensure you have read the H&S section regarding the regulations relating to electrical equipment.

#### Water

- Water supply is available at many points on the Showground and connections may be made to individual stands, if paid for in advance.
- Please ensure you have read the H&S section regarding the regulations relating to water supplies and legionella.
- An additional charge will be levied for stands requiring water for filling spas, baths, pools or swimming pools. All vessels of this nature must be dosed with the appropriate chemical treatment and a written record kept of the water analysis tests.

### **Tickets & Passes**

#### PASSES WILL NOT BE SENT UNTIL FULL PAYMENT & HEALTH & SAFETY DOCUMENTATION ARE RECEIVED

Admission passes are required for Show Days only (not during Build-up or Breakdown) and are issued to exhibitors on the following basis: -

- 3 x four day exhibitor passes for every 6m frontage or part thereof.
- Requests for additional passes will only be actioned when submitted in writing with full payment.
- A maximum of 20 additional passes per day may be purchased.
- Exhibitors are responsible for ensuring that their staff and contractors are in possession of the appropriate admission passes. Any exhibitors, staff or contractors who do not have the appropriate pass will be charged the ordinary admission charge and the organiser will not refund this.
- Any exhibitor and/or their staff found selling passes or abusing the exhibitor pass system in any way will be removed from the Showground and banned from future events.
- It is the exhibitor's responsibility to ensure that all passes received are correct at the time of receipt. Claims for lost passes or passes not received will be not be considered less than 7 calendar days before the show.

Build-up/restocking vehicle & exhibitor parking passes are supplied free of charge. These passes allow vehicle entrance prior to the show, during restocking hours and access to the exhibitor car park during the show. They do not allow vehicle entrance over the show period. Please ensure all vehicle passes are forwarded to appropriate personnel and contractors. The number of Build-up and exhibitor parking passes will depend on the size of stand booked. Requests for more Build-up and exhibitor parking passes will be considered if required. They may be booked on the following basis:

 Vehicles are only allowed access to stands on Show Days from 6:15pm – 7:30am.



- Vehicles must be removed from site by 8:00am on Show Days and parked in the relevant car park. A security team will enforce this.
- Vehicles without the correct pass will not be admitted to the Showground. The vehicle pass does not admit the occupants who must have their own admission passes.

Static vehicle passes are available for exhibitors who wish to park a vehicle that is essential for stock or security. No vehicles are allowed to park on or behind tradestands. Instead, a number of static vehicle compounds will be available and all vehicles using the compounds **must** display a static vehicle pass.

There is a charge for a static vehicle pass which can be booked using the 'Additional Orders' booking form.

For fire safety reasons, there must be no accommodation within the static vehicle parking compounds.

**Camping Permits** must be booked in advance at the time of application. Camping is only available in the designated exhibitor caravan park which has full camping facilities.

To enhance our visitor experience, and in line with other RHS Shows, no vehicles are able to park on the Showground. Vehicle Compounds and a caravan park are available within the Showground.

### **Setting Up Your Stand**

#### **Entry times to the Showground**

In adverse weather conditions or emergency situations the organiser reserves the right to restrict or refuse vehicular access to the Showground at any time to protect the ground.

- Admission passes are not required during Build-up, but vehicle Build-up passes must be displayed.
- All tradestands are strongly advised to be in place by 6:00pm on the day before the show opens as after this time there will be no staff available to deal with problems.
- Exhibitors are supplied with a stand number which must be displayed on the tradestand in a prominent position.
- Exhibitors will be asked to remove any vehicles without the appropriate pass found on the Showground from 8:00am onwards.
- Heavy exhibits and equipment deliveries should be completed 48 hours before the show opens.

#### Forklift

If required must be booked in advance and paid with your application, as capacity to assist with loading and unloading during Build-up and Breakdown is limited. Each booking entitles the exhibitor to a maximum use of 1 hour. There is an unloading ramp available by the Red Gate. The organiser accepts no liability for any damage during the course of loading and unloading exhibitors' products. The exhibitor must provide a banksman to assist with the unloading.

#### **Re-letting of unoccupied space**

Any stand not occupied by the exhibitor by 7:00pm on the evening before the show, may be re-let by the organiser and all fees paid by the original exhibitor shall be forfeited to the organiser. Any exhibitor who believes they will be arriving after this time must notify the organiser at the earliest opportunity.

#### **Sub-letting**

No exhibitor shall sub-let or allow another exhibitor to have part of their stand. Any exhibitor found to be infringing this rule will be expelled from the Showground.

#### **Temporary Structures**

Gazebos and Marquees etc – Please ensure you read and understand the rules requirements for erecting structures at the Showground.

#### **Health & Safety**

All exhibitors MUST ensure they have passed all relevant information to those attending site to set up/remove a stand. Please ensure you have fully read the Health and Safety documentation. We advise all persons coming onto site during Build-up/Breakdown to wear a hi-vis vest due to number of moving vehicles.

#### Show Days & Breakdown

#### STANDS MUST BE OPEN BY 9:00AM AND REMAIN OPEN EACH DAY UNTIL 6:00PM

#### **Food and Drink Exhibitors**

Exhibitors in areas designated by the organiser as food and drink exhibits are subject to requirements of the organiser in addition to those in this document.

#### Water Supplies

Only water in reusable bottles may be sold. No single use plastics are permitted.

#### **Tickets and Passes**

Admission to the Showground on Show Days is strictly controlled. Exhibitors should ensure they apply for adequate staff passes, including any contractors, thus avoiding delays at the gate. It is the exhibitor's responsibility to give the appropriate passes to staff and contractors (see tickets and passes section for full details). Any exhibitor found to be selling passes or giving passes away to visitors will be asked to leave the Showground.

#### **Trading Off Stand**

Any trading beyond the boundaries of your stand is strictly forbidden. 'Trading' includes:

- Handing out leaflets.
- Placing of signs/boards/advertising materials.
- Going out into the avenues to encourage visitors onto your stand or to make charitable collections, etc. Any infringement of this rule may result in your stand being closed down by the organiser.

#### Waste and Recycling

Exhibitors are required to maintain their stand space and surrounding area in a clean, tidy and hygienic condition.

The organiser is committed to recycling as much waste as possible. Cardboard will be collected if left at the front of your stand each morning and evening. Across the Showground there are recycling bins for plastics and cans.

General waste will be collected from the front of stands every morning and evening. Please ensure that all marquee carpeting and empty gas bottles are taken away at the end of the show. If not, a charge will be made to the exhibitor for disposal.

#### **Shopping Bags and Single Use Plastics**

The use of single use plastic products is prohibited at the show. Allowable alternatives to plastic include paper, compostable or sustainable fabric bags. Visitors will be encouraged to bring their own bags to the show.

Suggested alternatives which are handed to the customer are biodegradable or wooden cups, cutlery, plates, food containers etc.

#### **Sale of Alcohol**

Exhibitors are responsible for ensuring that no alcoholic liquor is obtained from their stand by children or young persons under the age of 18. It is recommended that you adopt the Challenge 25 policy.

#### **Balloons, Flags and Aerial Advertising**

Exhibitors can not make gifts of or sell balloons on the grounds of safety. Exhibitors, their agents or manufacturers are forbidden to use any form of aerial advertising. Feather flags are not permitted.

#### **Catering and Refreshments**

Stands outside the Food Hall are not permitted to sell any foodstuff or drink, packaged or otherwise, in a form that is readily consumable.

Exhibitors may provide refreshments on their stands for customers free of charge.

Free samples may only be supplied within the boundary of the tradestand. All food samples must be bite-sized, served in single units and offered with suitable single use, disposable utensils e.g. wooden cocktail sticks. Any dishes served on a plate and/or that require cutlery to consume are not considered samples.

#### **Disabled Access**

Under the Equality Act 2010, everyone has the right to have access to stands. For further information regarding this visit the Equality & Human Rights Commission. www.equalityhumanrights.com 0808 800 0082.

#### **Employment of Children**

No child under 13 years of age may be employed at the show. Any exhibitor intending to employ any child between 13-16 years of age should apply to Worcestershire Council for the appropriate employee notification form.

#### **Fire Extinguishers**

Every stand must be equipped with firefighting facilities as deemed necessary by your Fire Risk Assessment. They must be easily accessible and maintained in a functional condition.

#### **Goods Ordered at Show**

Exhibitors are required to furnish customers placing orders at the show with articles exhibited by them or others of equal quality at prices not exceeding those displayed on the exhibit.

All orders taken at the show must be dispatched promptly and where the delivery time is more than 3 months after the closing date of the show, customers must be made aware of this at the time of ordering. Failure to abide by this regulation will mean that future applications for events at this Showground could be jeopardised.

# The organiser will forward any complaints from consumers to the Trading Standards Office.

#### **Demonstrations and Audio Equipment**

No exhibitor shall call attention to their goods or allow sound to emanate from their stand in such a way as to cause annoyance to other exhibitors or the public. The use of audio equipment as a sales aid or attraction is not permitted without written permission of the organiser. Subject to such written

permission, the volume of sound equipment must be controlled to avoid annoyance to other exhibitors or to the public, and in any case must not be at such a level as to exceed 60 decibels at source. The decision of the organiser shall be final as to the acceptable level of noise emanating from the stand and the organiser may ban the use of audio equipment or remove it from the stand for the period of the show.

The demonstration or use of goods such as tools and utensils will be permitted only in a manner approved by the organiser.

#### **Items and Services Likely to Cause Offence**

The organiser reserves the right to decline any exhibit or service it views as unacceptable, or order the removal of any such exhibit already delivered. Any expenses incurred will be the responsibility of the exhibitor.

The organiser reserves the right to make judgement on the sale/display of any items likely to cause offence and furthermore to instruct the withdrawal of such goods from sale. Items such as stink bombs, BB guns, catapults, silly string, snap guns and any other items likely to offend persons visiting the show is strictly forbidden.

The sale of guns including imitation weapons or toys such as peashooters, catapults or BB guns is strictly prohibited. Exhibitors selling knives must act responsibly and comply with all health & safety and other regulations. Open or unprotected blades should be safely displayed out of the reach of the public.

The organiser shall have power to stop any activity that it considers offensive to neighbouring exhibitors or the public.

#### Signs, Advertising, etc.

All exhibitors must provide a clear company sign bearing the name of the organisation as entered in the catalogue. Signs must not obscure exhibits or other signs on neighbouring stands.

Except on exhibitors' own stands, no exhibitor or other person shall fix or distribute any placard, leaflet or advertisement in any form on any part of the Showground, its avenues, car parks, adjoining land or road sides.

No signs shall be erected in such a manner as to project beyond the exhibitor's frontage or obstruct the view of an adjoining stand. Any canvas advertising a company name on the side or rear of the stand will be required to be removed or covered for the duration of the show.

#### **Smoking Policy**

Smoking or vaping is not allowed in any building structure or marquee on the Showground.

#### **Two-Way Radio Equipment**

Exhibitors wishing to use two-way radios during the show must receive written authority from the show organisers The organiser reserves the right to restrict the number of frequencies and power of the equipment and should the exhibitor's frequency interfere with the organiser's equipment, the exhibitor will be required to change frequencies. This control exists for the benefit of all who require efficient radio communications free of cross-channel interference, but it does not apply to Band 3 cellular equipment.

#### **Vehicles on the Showground**

There is a 5mph speed restriction in place across the Showground. Additionally, please remember **it is an offence to drive whilst using a mobile phone**.

No motor vehicle or caravan other than those specially intended to form part of an exhibit will be permitted to park on hired stand space or elsewhere within the Showground.

Lorries, motors, tractors and any other mobile exhibit SHALL NOT move about any part of the Showground while the show is open to the public.

NO VEHICLE MAY MOVE ON THE SHOWGROUND BEFORE 6:15PM EACH SHOW DAY.

#### **Dismantling of Stands and Breakdown**

#### DISMANTLING OF TRADESTANDS IS STRICTLY NOT PERMITTED BEFORE 6:00PM ON THE LAST DAY OF THE SHOW

- Stands and exhibits must be cleared from the Showground within 2 days of the close of the event unless permission has been sought from the Tradestands Manager.
- Any damage caused to marquees or other equipment hired or owned by the organiser will be charged to the exhibitor.

# Health And Safety And Insurance HEALTH AND SAFETY

Exhibitors are reminded that they are responsible for the observance, by themselves, their employees and their contractors, of the Health and Safety at Work Etc Act 1974 and the Management of Health & Safety at Work Regulations 1999 under which it is required to provide a completed risk assessment addressing all the risks associated exhibiting at this show.

This includes its relevant statutory provisions and all associated safety regulations. The Health and Safety Executive and local authority inspectors will enforce these requirements; the organiser will offer advice to exhibitors if requested.

- Exhibitors will be held responsible for the adequate fencing off of all exhibits and erections (including tent pegs, ropes, etc) dangerous to show visitors and staff.
- Those exhibitors bringing machinery exhibits must ensure that these are parked with the handbrake on, with chocks at the wheels if necessary. Any raised hydraulic equipment must be securely locked into position with ram locks or fixings for further security.
- All mechanical and hydraulic devices must be guarded and safely secured against dangerous or unintended operation.
- Where steps/ramps are provided, these must be firm & strong and must have non-slip surfaces and hand rails.
- Storage of flammable liquids on the Showground by exhibitors will not be allowed without prior consent.
- Storage of gas in cylinders above 1kg, on the Showground by exhibitors, will not be allowed without prior consent. Exhibitors with caravans may have, for their own use, two-gas cylinders, but must ensure their satisfactory storage and operation.
- Exhibitors are responsible for ensuring there are no trip hazards on their stand. Any raised platforms or steps should be clearly marked and feature appropriate handrails.

• During the Build-up and Breakdown phases of the event, exhibitors must consider their duties in relations to the Construction (Design and Management) Regulations, and where necessary coordinate with the Showground, organiser and other exhibitors by the virtue of this and other legislation.

#### Temporary Demountable Structures / Marquees / Gazebos

If you are proposing to erect a gazebo type structure or lightweight marquee as part of your stand, please be advised that the site regularly experiences wind gusts that may damage or move your structure.

Structures should be suitable of withstanding a minimum of 30mph wind. All self-build structures must be of sound construction, assembled in line with manufacturer's instructions and must be suitably braced and anchored.

Thin straight tent pegs (usually supplied with the structures) are prohibited as they are not sufficient for our site. You must use suitable ground anchors and ratchet straps to the frame (example: <u>https://groundbolt.co.uk</u>), or where you are proposing to use weights, these must be sufficient and strapped to the structure and not just placed on the foot, as they dislodge if the structure is moved by wind. (as a minimum we would expect to see 3 x 12.5kg weights or equivalent per leg on gazebos).

Lightweight household gazebos are NOT suitable on out site as they are likely to be damaged or blown away, even in light winds during summer months. If we inspect and deem any structure to be unsuitable for the site we will instruct that it is dismantled and removed from site to ensure the safety of all staff and visitors on the site. Traders are wholly responsible for ensuring they supply a structure suitable for the site and conditions.

#### Electricity

- All electrical equipment must comply with current UK regulations and must have been tested by a qualified person in the previous 12 months and display a test label.
- The appliances must be of an approved type, suitable for the environment in which they are used and guarded where applicable. Where unsafe electrical installations are observed TCAS reserves the right to: a) require re-testing and b) disconnect the user.
- RCDs to be used where possible.
- Where extension leads are used, no more than 3 extension leads can be used in a line (one plugged into another etc.).
- Where one extension lead is in use the total amperage of the appliances connected to it must not exceed 12 Amps.
- Where two extension leads are in use (one plugged in to another) the total amperage of the appliances connected to them must not exceed 10 Amps.
- Where three extension leads are in use (one plugged in to another) the total amperage of the appliances connected to them must not exceed 7 Amps.
- The maximum length of extension leads or multiple leads plugged into each other must not exceed
  7 metres in length.
- Where a trade stand is found to have 'tripped' the electrical supply due to faulty equipment or exceeding their allotted amperage TCAS reserves the right not to reconnect or for repeated 'tripping' to disconnect the user.
- Generators on Tradestands are not permitted.
- An exhibitor found using another stand's electrical supply will incur a fine of £200 and may be asked to leave the Showground.

#### Water

Please note that where water is used in any features such as pools, fountains, waterfalls or in hot tubs and spas, there must be a written risk assessment that considers bacterial infections and includes a suitable control for the Legionella bacteria. The control, whether this is chemical or other, must be documented and treatment levels/tests recorded throughout the show.

#### Children

Children should not be brought to site during Buildup and Breakdown of an event, as there is a higher volume of traffic and machinery moving around the site.

Your stand design should consider that safety requirements for children are often different from those for adults, so adequate care needs to be taken. For example, safety guards/fencing need to be at ground level to prevent small children getting underneath, or they may be likely to pull at objects that may topple onto them.

#### **Risk Assessments**

As part of the tradestand application procedure and to conform to health and safety regulations, a risk assessment must be completed and returned. An example document is available on showing scene if required.

Passes will not be forwarded, and build onsite will not be permitted unless a suitable and sufficient risk assessment has been returned. Please note that a return stating that no risks have been identified is unacceptable. It is not essential that the form is completed by a professional. In most cases the exhibitor's own examination of risk and description of the measures put in place will be sufficient. They must realistically reflect how you will set up and operate your stand.

When completing the form exhibitors should consider any possible risks brought about by their operations at the show. These risks may be obvious, such as an exhibitor selling sharp objects minimising risks by the correct storage of products, or less obvious, such as the layout of the stand causing a tripping hazard. A copy of your risk assessment must be available on the stand for possible inspection by officials during the show.

Should any problems arise during Build-up/Breakdown periods and Show Days, exhibitors should ensure that any risk to health is minimised and all necessary precautions taken.

#### **Fire Risk Assessments**

Exhibitors must conform to precautions against fire and provide a fire risk assessment for any space allocated to them and in any stand, exhibit, tent, marquee or any other temporary or moveable structure erected or installed within such allotted space.

#### **Fire Precautions and Emergencies**

Exhibitors should have an emergency fire procedure with an appropriate means of raising the alarm. Sufficient fire extinguishers of the correct type should be available and identified with a sign stating 'fire point'.

- Exhibitors must provide at least one suitably sized fire extinguisher on their stand, (water or foam, and/ or CO2 where electrical appliances are in use).
- Staff on stands should be aware of the operating instructions of any firefighting equipment/ extinguishers provided.
- Any temporary structure over 6.5m in length or depth must have a second/alternative fire exit with the appropriate 'Fire Exit' signage displayed overhead.
- Any temporary marquee structure must comply with the recommendations given in Appendix A of BS 7157.
- Consider what materials on your stand could burn if they were ignited, and how they could potentially be ignited – this may be someone discarding a cigarette or a spot lamp getting hot.
- Where combustible materials are essential on your stand they should be appropriately stored away from sources of ignition.
- No cooking or reheating of food is permitted within temporary structures, without prior consent.

• 'No smoking' signage must be displayed in all temporary structures, (unless the building has a minimum of 50% of the sides open). Please display a sign at the main entrance, of at least A5 size; with the no-smoking symbol and in characters that can be easily read by persons using the entrance, the words – 'No smoking. It is against the law to smoke in these premises'. At each and all other entrances there must be displayed, in a prominent position, at least one no-smoking sign which displays the nosmoking symbol.

#### LPG

Any exhibitor unit fuelled by liquid petroleum gas (LPG) must ensure gas connections and pipes have been tested and certificated by a 'Gas Safe' engineer annually. The certification must be available for inspection.

Installations must comply with UKLPG Code of Practice CoP24 Part 3.

The cylinders are to be disconnected/connected by competent persons only using the correct tools. No smoking signs must be in place and observed.

Unless authorised in writing by your point of contact, no more than two LPG cylinders (totalling 200kg) are permitted per unit.

LPG cylinders must be stored vertically on firm, level ground at least 1 metre from any structure or heat source, in the open air, with no obstructions in the vicinity to impede ventilation. Cylinders must be restrained in a suitably designed cylinder stand.

Propane cylinders must be located only in the open air and must not be used inside marquees, tents or other enclosures. Every LPG storage area should be enclosed in a lockable compound of robust wire

mesh or similar to prevent them falling or being knocked over. Cages or surrounds made of wood or other combustible material are not acceptable.

#### **Pre Event**

Those wishing to provide food and drink at TCAS events are required to meet the following food safety requirements. The information must be fully adhered to when onsite.

#### **Food Hygiene**

All food stands must:

- Comply with The General Food Regulations 2004, The Food Safety and Hygiene (England) Regulations 2013, and Regulations (EC) 178/2002 and 852/2004. Packaging and labelling legislation must be followed under Food Information Regulations 2014.
- 2. Adhere at all times to the TCAS Food Safety Policy and Environmental Health Food Safety Guidelines provided. - Any food services operations found operating in contravention of these guidelines will not be permitted to commence trading or service until the guidelines can be complied with.
- 3. Bring to site and use purpose-built hand washing facilities with hot and cold running water and mixer tap. The event will NOT accept water from a tea urn poured into a bowl as "hand washing facilities". The facility must be in place (with soap, sanitiser and paper towels) and working early during set-up so as to ensure appropriate hand washing facilities are available during the set-up process. Those who come onto site without appropriate hand washing facilities will be closed down and their fee will not be refunded.
- 4. Have and use appropriate washing up facilities, with hot water and waste-water collection. This is to be separate from the hand wash facility. Disposal points are available around the Showground.
- 5. Provide details of the local authority where they are registered and their current Food Hygiene Rating Scheme score. No business with a score of less than FHRS 3 will be permitted to trade. A copy of their rating certificate, sticker or confirmation letter must be kept on site at all times.
- 6. Provide confirmation of the trading name of the business, as it appears on the Food Hygiene Rating Scheme site; this must be stated on the booking form.

7. Provide confirmation of the Food Business Registration details; No food tradestand will be fully confirmed without these details.

#### **Additional documentation**

The following is a list of documents required prior to trading approval and to be kept onsite during the event. These documents must be up to date and relevant to the Tradestand being used at that event.

It is recommended that these documents are kept in a folder or laminated and kept in order as listed below to facilitate any audit.

All documents must be relative to the specific activities of the Tradestand at this event.

- Signed Health and Safety Policy.
- Signed Risk Assessment for Food and Health & Safety (including CoViD).
- Signed Fire Risk Assessment.
- Food Safety Management system (SFBB), NCASS Policy (current membership), or HACCP.
- Due diligence records for Event, including Calibration of thermometer prior to event, food delivery temperatures, fridge/freezer temperature records, cooked food probe temperatures, hot and cold hold time and temperature records. Cleaning records.
- Due diligence records from past event to demonstrate completion of appropriate records (as listed above for this event).
- Local Authority records FHRS score/date and audit covering letter.
- Staff Medical declaration.
- Allergen chart for products on sale.
- Tradestand training records, Levels 2 and 3 Food Safety and Supervision, Allergen training, Health & Safety.
- Medical statement from Tradestand staff.
- COSHH documents cleaning products, sanitiser, disinfectants (BS EN 1267 or BS EN 13697).
- Gas test certificate and records.

- Electrical test (if unit has permanent installation within) certificate and records.
- Portable appliance equipment test certificate/ records and maintenance records.
- Fire extinguisher and Fire-fighting equipment certification.
- Materials flammability certificate (awnings, gazebo, tents).
- Employer and Public liability insurance certificate.
- Duty Manager contacts list.

#### **Document review**

General information (H&S policy, records, insurance, etc.) will be reviewed by the Tradestand and H&S Management team and recorded as sufficient where appropriate:

- Food Safety Management Systems, risk assessments and HACCP procedures will be reviewed by the Event Food Safety Consultant and recorded as suitable and sufficient where appropriate.
- Where corrective measure or more information is required, the Trader application will be on hold until appropriate detail is provided within an agreed timescale.
- Failure to provide this information will void the application.

#### **Operating permission**

Once food operator documentation has been accepted the operator agrees to follow the below 'Environmental Health Food Safety Guidelines' alongside the general Showground and tradestand regulations.

#### **Environmental Health Food Safety Guidelines**

All food operation must be operated in line with the requirements of current food safety regulations.

• Operators must have all members of staff engaged in food handling trained to Level 2 Food Safety or a demonstrably equivalent in-house training package with all management staff trained to Level 3 or above. For all high-risk operators e.g. those handling raw meat/fish or ready to eat products, a manager trained to level 3 "Supervision in Catering" must be on the Tradestand at all times when the Event is operational. • Copies of all relevant documentation required during the pre-event "acceptance" stage must be bought to site and available on request. It is advised that all regularly viewed certificates or record documents are kept in the order required during the acceptance stage checklist and laminated or in plastic folders to protect them. Only current documents are required, not expired documents.

#### **Responsible Person:**

- It is a required standard to have present a Duty Manager of the food operator, and each outlet must have at least one member of staff trained as detailed in a above section.
- A Duty Manager contact list must be submitted to the Tradestand/Event Manager in advance of the event.

#### Cleanliness

- Food operator staff are responsible for ensuring that the front of units, including condiment station, are kept clean and tidy throughout the period of service.
- Prompt attention is to be given to removing any litter, spills or debris from public areas of the facilities at all times before, during and after service.
- The most meticulous standards of cleanliness are to be maintained in the food handling areas. All food contact surfaces are to be clean and disinfected appropriately. Contact times for disinfectants/sanitisers must be known by all staff. Any disinfectant or sanitiser must be a 30 second contact time acting product (BS EN 1276 approved). Ideally, only one brand of disinfectant/ sanitiser is be used by the operator.
- Food must be presented and served at an appropriate temperature for food safety and consumption quality.
- Presentation and service must enhance the attractiveness of the food items offered.

#### Allergens

- Customers by law must be made aware of the contents of the dishes where ingredients might give rise to an allergic reaction (such as nuts, milk, celery, gluten, soya and wheat etc).
- An Allergen Chart must be sent with your documentation but also displayed at the point of service for the consumer to view. On the 13 December 2014, the 'Food Information for Consumers Regulation' (EU FIC) came into force which means information on any of the 14 allergens used as ingredients in your products will need to be provided for the consumer to view.
- All information on the 14 allergens and this legislation can be found at: <u>https://www.food.gov.</u> <u>uk/business-guidance/allergen-guidance-for-</u> food-businesses.
- Menu tariffs and priced displayed materials must be shown in a way that is both prominent and attractive but also effective in assisting customers in making their decision.

#### Staff Hygiene

- With regards to personal hygiene, special attention should be paid to the requirements of the legislation detailed below.
- Fingernails are kept short and clean.
- No nail varnish.
- Regular and thorough washing of hands and forearms.
- Cuts and other skin defects must be covered with a blue waterproof dressing.
- Hair to be tied back, if past the neckline. Facial hair to be clean shaven or well groomed.
- Jewellery must not be worn by food service or food production staff, except for a simple wedding ring. All visible body art is to be covered.
- Smoking is only permitted in the area designated by the Event Organisers. Staff found smoking outside of the designated area will be removed from site.
- All customer facing staff must be fluent in English.
- Uniforms must be kept clean and in good repair and replaced as and when required.

- Clean uniforms must be worn at the start of each day's service with adequate stocks.
- Available to allow for accidents.
- Aprons should be worn.

#### **Fire Safety**

- Each Food Operator must ensure they have read and considered the fire safety arrangements to abide by legislation, and for stand holders also as specified in the General Tradestand Regulations.
- A fire risk assessment must have been completed and submitted for their operation/stand at the show.
- Stand must have the appropriate firefighting equipment in proximity to the catering area. This must have a service and maintenance record of inspection and kept on site as confirmation.
- If deep frying the Operator holder will need a fire blanket, a dry powder extinguisher and a wet chemical extinguisher.

#### Electrical

- Each Operator unit must have available for inspection a certificate signed by a qualified electrician that their equipment complies with the Electricity at Work Regulations and current IEE Regulations.
- Each Food Tradestand Operator must ensure they have read and considered the general tradestand regulations relating to electrical equipment and safety.

#### First Aid

- Each Operator unit must have a complete and easily identifiable First Aid Kit which must be properly maintained.
- Operator staff and management must know at all times how to contact a First Aider.
- First Aid kits must be kept clean and well-stocked, include blue (catering) plasters and products to treat burns injuries. A separate "Burns" kit can be provided.
- Any accidents must be recorded with a copy given to TCAS, especially if the accident involved any members of the public.

#### LPG/Gas Appliances

- Cooking with gas is NOT permitted in any of our permanent buildings.
- Any unit fuelled by liquid petroleum gas (LPG) must ensure gas connections and pipes tested have been certificated by a 'Gas Safe' engineer annually.
- The certification must be available for inspection. Installations must comply with UKLPG Code of Practice CoP24 Part 3.
- The cylinders are to be disconnected/connected by competent persons only using the correct tools. No smoking signs must be in place and observed.
- Unless authorised in writing by the Event/ Tradestand Manager, no more than two LPG cylinders (totalling 200KG) are permitted per unit. Excess LPG cylinders are to be stored in the designated gas storage area and clearly marked with the user's details.
- LPG cylinders must be stored vertically on firm, level ground at least 1 metre from any structure or heat source, in the open air, with no obstructions in the vicinity to impede ventilation. Cylinders must be restrained in a suitably designed cylinder stand.
- Propane cylinders must be located only in the open air and must not be used inside marquees, tents or other enclosures. Every LPG storage area should be enclosed in a lockable compound of robust wire mesh or similar to prevent them falling or being knocked over. Cages or surrounds made of wood or other combustible material are not acceptable.
- Checks may be made of installation and gas tightness by TCAS approved contractors.

#### **Important Considerations**

 All food areas must be kept clean at all times with no excess debris or litter. Following general cleaning, disinfectants/sanitisers must be used as part of the cleaning regime and must be of the 30 second or less contact time type. (BS EN 13697 accreditation and BS EN 1276 "30 Second" product accreditation) – Use of 'Dettol' and products without these accreditations is not permitted.

- All Food Operators must provide a separate hand wash sink with mixed hot and cold running water and a separate washing up sink, also with hot and cold-water provision through a mixer tap.
  A proprietary system may be advantageous.
- All refrigeration equipment used must conform to the relevant regulations with frozen food being stored below -18°C and cold food stored below +8°C (preferably below +5°C), food delivered to site must be checked and conform to these temperature requirements.
- Refrigeration and freezer temperatures are to be recorded at least twice per day and on arrival on site, after equipment has reached operating status. Consideration must be given to the use of purpose designed, refrigerator trailers. Domestic style units are not permitted.
- Event Records must be maintained, including thermometer calibration prior to event, food storage temperature checks, cooked food probe checks and hot hold checks. (Recent past event records must be brought to site to demonstrate ability to keep required records (Retain records for a minimum of 6 months).
- All cooked and uncooked meats must be kept apart. Raw and ready to eat food products must also be kept separately.
- Food should always be stored at least 100mm from the ground to protect against contamination
- All machinery used for cutting, slicing, mincing, etc should be properly guarded and all people operating such equipment should be properly trained in its use.
- The use of colour-coded knives and boards is required, according to convention.

Red =	Raw Meat
Green =	Cleaned Fruits & Salad
Blue =	Raw Fish
Yellow =	Cooked Meats
White =	Dairy & Bakery
Brown = Dir	ty Vegetables

• Different coloured tongs should be used for flipping raw through to cooked meat (e.g. burgers) – red for raw and yellow for cooked.

- Hot food can be kept all day as long as it is above 63°C, but must be checked and recorded every 2 hours. The determining factor in retaining food is likely to be condition and presentation of food. Below 63°C any remaining food is to be discarded.
- Cooked food, especially high-risk burgers and chicken must be checked using a probe thermometer regularly to ensure it has achieved a temperature of >75°C. Records must be kept on the event record sheet.
- A minimum of two food standard thermometers must be available in each catering area to check the temperature of all food products. This includes deliveries, fresh, frozen and cooked. The thermometers are to be calibrated prior to each event and recorded on the Event Record sheet. (boiling water/ice test 100°C/0°C with a tolerance of +/- 1°C).
- COSHH safety data sheets for all chemicals to be held on each outlet for use in the case of an emergency.

#### **On-site Set-up**

- It is the intention of the Organisers that all Food Operators handling high-risk food products will receive an audit by the Event Food Safety Consultant during their set-up, or early stages of trading/service. The Event Food Safety Consultant is also likely to visit Food Operator at various stages to discuss and approve elements of the set-up. This, together with the pre-event audit process, aims to ensure that no Food Operator can operate onsite without being subjected to stringent checks.
- The Food Safety Event Consultant will agree timescales for any re-inspections or reviews of additional measures.
- After inspection the Food Operator will be informed if they can continue to operate/trade. They may be issued feedback for any improvements required or they may be prohibited from further trade/service until significant improvements are made.
- If improvements cannot be made by the operator, the Operator will not be permitted to continue at all due to not meeting the checks. Until issued with the "Approval" Food Operators must not serve/trade. No refund will be given to Tradestands.

### **On-site Event days**

- The Event Food Safety Consultant may make periodic inspections of any Food Operator, particularly those where there is high risk activities or concerns for safety. Any issues with remedial measures will be reported and followed up by the Event Inspection team.
- The Event Tradestand Management team will perform ongoing daily checks of units to monitor compliance.

# **Food Hygiene Checklist**

To assist in meeting the food hygiene requirements the following checklist has been provided and should be completed and held on the stand during the show. The Event Food Safety Team or Environmental Health Officers may ask to see the completed document and they do have the power to stop stands from trading if they deem it necessary. This Food Hygiene Checklist must be read in conjunction with the Show Food Safety Policy and the Food Safety Regulations.

#### **General Hygiene**

- People handling food have been issued with clean and washable over-clothing/aprons.
- People handling food have been issued with clean hairnets or suitable hat/head covering.
- A hand washbasin or bowl with a supply of mixed hot and cold water for the hygienic cleaning of hands is available at/on the stand. Soap dispensers and paper towel dispensers/Blue paper roll must be made available and kept re-stocked as required. (Do not use scented handwashing or sanitising products as it may taint food).
- Hand sanitiser should also be supplied and will assist with hygiene but is not an adequate replacement for thorough hand-washing with soap and warm water.
- If required, disposable gloves can be provided to ensure that food can be handled in a hygienic manner.
- Catering standard (coloured and waterproof) dressings or similar must be available to cover cuts and other wounds.
- Burn products must also be available on the Tradestand where burns are a risk.

• All First Aid or Burns kits must be replenished after use and products checked to ensure they are in date.

#### **Temperature Control**

- All refrigeration equipment used must conform to the relevant regulations with frozen food being stored below -18 °C and cold food stored below +8 °C (preferably below +5 °C), food delivered to site must be checked and conform to these temperature requirements.
- A minimum of two food standard thermometers must be available on each mobile catering unit to check the temperature of all food products. This includes deliveries, fresh, frozen and cooked. The thermometers are to be calibrated prior to each event and recorded on the Event Record sheet. (boiling water/ice test 100°C/0°C with a tolerance of +/- 1 °C).
- Cooked food, especially high-risk burgers and chicken must be checked using a probe thermometer regularly to ensure it has achieved a temperature of >75°C. Records must be kept on the event record sheet.
- Hot food can be kept all day as long as it is above 63°C, but must be checked and recorded every 2 hours. The determining factor in retaining food is likely to be condition and presentation of food. Below 63°C any remaining food is to be discarded.
- If refrigeration is required the temperature must be maintained below the minimum legal requirement of 8°C, (the ideal target being 3° to 5°C).

#### **General Storage**

- All meat products should be sourced from outdoor-• Raw and cooked food must be kept apart. reared animals at the very least, and preferably • Protect all food products from cross contamination. certified Organic or Freedom Foods.
- Wherever possible meat delivered to site should be pre-cooked and ready to eat and/or pre-cut or processed to size used in cooking.
- Ensure use of clean, lidded (covered) food-safe containers with suitable product and date labelling (if appropriate).
- Ensure dry storage of crockery and utensils.
- Food must be stored off the ground (minimum 100cm).

- All food must be protected from the consequences of extremes of weather e.g. heat, water ingress, mud contamination.
- Deliveries should only take place once sufficient storage facilities have been provided and fridges and freezers have achieved correct storage temperatures.

#### Cleaning

- All equipment and work surfaces must be regularly cleaned and disinfected.
- Written cleaning schedules must maintained and recorded.
- Disinfectant/Sanitiser products must have a 30 second or less contact time to BS EN 1267 or BS EN 13697.

#### **Health & Safety**

- All employees must have received induction training and are also aware of the Organiser's tradestand safety rules.
- All machinery used for cutting, slicing, mincing, etc is properly guarded.
- All people operating equipment have been properly trained in its use.

#### **Sustainable Criteria for Food Event** and Hall Exhibitors

The Organiser is committed to improving the sustainability of events and food Tradestand operators / exhibitors have a key role to play. The following sustainable criteria is essential for trading:

#### **Food Sourcing**

- Free range eggs only, preferably Organic and all to be Lion Brand quality and salmonella inoculated flocks.
- Only fish on Marine Conservation Society's 'fish to eat' list.
- All menus should be based on local, seasonal produce where possible.

- All tea, coffee, hot chocolate, sugar and bananas should be certified Fair Trade.
- All milk should be organic and preferably locally sourced.
- All cleaning products should be non-toxic, biodegradable or environmentally friendly.

#### Single Use Plastics

Alternatives to the following items should be sought:

- Plastic bottles.
- Plastic drinking straws.
- Plastic bags.
- Plastic stirrers.
- Plastic clothing tags.
- Plastic condiment sachet.
- Plastic milk pots, sticks and jiggers.

#### Serve-ware and Packaging

All serve-ware, including cups, plates, cutlery and stirrers should be compostable, e.g. made of wood, cardboard or paper. Plastic and polystyrene should be avoided.



# **Promotion**

RHS Shows offer an invaluable platform to promote your company. This section outlines the press and marketing opportunities that will help you promote your exhibit and make the most of your time at the show.

# Press, broadcasting, marketing and social media guidelines

The Showground has a dedicated team who are on hand to provide you with guidance and assistance.

If you have any questions don't hesitate to contact the TCAS Marketing Team.

# Show guide

An official Show Guide is compiled and published by the RHS. The Show Guide contains a full list of exhibitors along with plans of the show, indexes, adverts and other relevant information. All exhibitors have their exhibitor name, site number, website address, telephone number or email address and brief description of their exhibit published in the Show Guide.

Show Guides are sold both in advance and at the show.

# **RHS website**

RHS Online (**rhs.org.uk**) keeps over 20 million gardening enthusiasts updated with essential gardening knowledge as well as information about RHS events, Gardens, Shows, advice, education and publications.



# **Promotional materials**

Exhibitors are encouraged to promote their presence at the show prior to event. Copy, images, hashtags and social media buttons and banners, can be obtained from the TCAS Marketing Team. The Marketing Team is also contactable in the run up to the event and can provide you with official show promotional materials.

To request these materials, or for any other queries about promoting your presence at the show, please contact the Marketing Team.

#### Logos

Exhibitors are welcome to use the RHS Show Exhibitor logo to promote their attendance at the show.

Do's and don'ts:

- The logo can only be used on exhibitors own marketing materials (i.e. printed posters, flyers and social media assets) and show invitations.
- The logo cannot be used on any products.
- The logo must be used in its entirety and not altered in anyway.
- The logo must be accompanied by a strapline referring to the nature of the exhibitor's involvement in the show.
- When referring to the show in written material the full show name should always be used e.g. 'RHS Malvern Spring Festival'.
- The logo should be scaled accordingly to the size of the format being used. As a guide, for A5 materials the logo should be 30mm in width. Please ensure that the smallest copy, '2023 Show Exhibitor', is always legible when the logo is reduced in size.
- The logo can be used for a maximum of 12 months from signing the Acceptance of Site Contract.
- Only RHS licensees may use the main RHS logo.

### **Producing a leaflet**

Show Gardens must produce a leaflet containing information relevant to the Garden to distribute to show visitors or make the information available to visitors online via a link and provide access to this link. For sustainability reasons we encourage the digital option over printed leaflets.

#### Design

Please bear the following in mind when designing your leaflet or web page:

- Leaflets are collected by visitors and are referred to after the show, so should contain images and information to act as an aide memoir.
- The leaflet/page may be of any format, but must be produced to a high standard.
- The front cover should contain the exhibitor name, exhibit title (if applicable), site number, full show name (RHS Malvern Spring Festival) Twitter hashtag #RHSMalvern.
- At least one third of the leaflet/page must be dedicated to the exhibit itself. The remainder may be used for promotions or information on sponsors.
- Include contact details and other information on the company/organisations/sponsors/designers.
- Include images of the exhibit design and featured plants (where applicable).
- Include plant lists and any other information relevant to the horticultural content of the exhibit.

#### **Leaflet quantities**

If leaflets are actively distributed approximately 5,000-10,000 leaflets are recommended for Show Gardens over 100m<sup>2</sup>. For Gardens under 100m<sup>2</sup> approximately 3,000 - 5,000 leaflets are recommended. If producing a leaflet these should be made of recycled material where possible.

#### Leaflet storage

Storage areas for leaflets are not provided, and so space for leaflet storage should be built into the Garden exhibit. RHS Shows are outdoor events, so leaflets should be stored in watertight containers where possible. Any storage containers should be kept out of sight during the show open hours. Where possible restocking should take place out of show opening hours.

#### **On-site Press Office**

The Press Office is exclusively for use by members of the press only.

# Promotional activity (in addition to photocalls)

Live promotional activities (i.e. playing music or dressing up in costumes) are only permitted with prior permission from the RHS.

### Photography

When any photographs taken at the show are published, both the full show name (see below) and the exhibitor name (if the image focuses on a single exhibit) should be credited. Photographers are not entitled to use photographs of the show in conjunction with, or containing, the name or trademark of the RHS for commercial purposes without permission from and a contract with the RHS Licensing department. The RHS Licensing department can be contacted at **licensing@rhs.org.uk**. The RHS reserves the right to publish photographs of all exhibits.

Please use the following full show name in any credits: RHS Malvern Spring Festival.